

YOUR ANZ PROPERTY PROFILE REPORT

114A IBERIA STREET, PADSTOW 2211

Prepared by: Michael Brown

Contact: 0294026610

Date created: 8 August 2019





GET ANZ BUY READY™

ANZ Property Profile Reports are part of ANZ Buy Ready™. Also consider these other great tools and services:

CALCULATE YOUR POTENTIAL BORROWING POWER

Do the maths before you start to look for your property.

YOUR FREE PROPERTY PROFILEREPORT*

Make a more informed decision. Get to know the property with this free report.

APPLY FOR AN APPROVAL IN PRINCIPLE**

You'll know exactly where you stand with an Approval in Principle.

※ BE READY TO PAY ON THE DAY

ANZ can help you with deposit solutions to make an offer.

■ Get more information

anz.com/buyready

Visit your ANZ branch

anz.com/branch

□ Have an ANZ Mobile Lender come to you

anz.com/mobilelending

$\$ Contact an ANZ Home Loan Specialist

1800 809 218

Contact your ANZ-accredited broker

Your free Property Profile Report

What's in this report?

YOUR PROPERTY PROFILE

Find out the property's features, estimated price range and sales history.

SELECTED COMPARABLE PROPERTIES

What are the price tags and features of properties recently sold, for sale and for rent in the area?

PROPERTY PROFILE OF PADSTOW

Follow the local price trends, clearance rates, rental yields and more.

INTERESTING SUBURB INSIGHTS

Who lives in the neighbourhood, and where are the nearest transport links and amenities?

SUBURB SALES RESULTS

Facts for sellers including property sales by price range.

IMPORTANT INFORMATION

This ANZ Property Profile Report is not personal advice or a recommendation. It contains general information only and does not take into account your personal needs and financial circumstances. It is for personal use only. This report includes information provided by Hometrack Australia Pty Ltd (Hometrack Australia / Hometrack) and Looking Together Pty Ltd trading as REALas (REALas). While ANZ has endeavoured to ensure that the information in this report is accurate as at the date this report was created, the information may change and ANZ takes no responsibility for any error or omission relating to this information.

YOUR PROPERTY PROFILE







3 🖺 2 🔝 1 🚓 House







114a Iberia Street, Padstow 2211

Features: Air conditioning, Alarm system, Built in wardrobes

Property type: Fullydetachedhouse Land size: Approximately 274 sqm

Land use: Residential

Points of interest:

- Revesby Police Station (1.3km)
- Riverwood Public School (1.5km)
- Bankstown Ambulance Station (1.7km)
- Fire and Rescue NSW Revesby Fire Station (1.4km)
- Revesby (1.5km)
- Penshurst RSL Youth Swim Club (2.1km)

powered by Google



CBD 18.5km





Primary school 1.5km

Current market price range estimate:

\$785,000 - \$915,000

Midpoint:

\$845,000

You are receiving a price range estimate instead of a REALas price prediction¹ because, according to Hometrack Australia's records, this property is not currently listed for sale. However, if this property is listed for sale and you would like a REALas price prediction¹, please email priceprediction@anz.com with the property address and we will email you with a prediction within 1 to 5 business days (subject to available information).

This estimated price range (and any REALas price prediction¹) are estimates only. They are based on certain available information and are not valuations² of the property or guarantees of its market value or future sale price. Price ranges and predictions may change daily and the actual sale price (if the property is sold) may be different.

You should make your own enquiries and obtain independent financial and legal advice before deciding whether to invest in property or deciding the price you are willing to pay for a property. Sales history, past performance and price predictions are not indicative of future price or performance.

Find out your potential borrowing power with ANZ tools and calculators

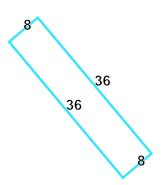




YOUR PROPERTY PROFILE



Land size: Approximately 274 sqm



MEDIAN DAYS ON MARKET FOR SIMILAR PROPERTIES⁴ IN PADSTOW:

26

Sale history for 114a Iberia Street, Padstow 2211

Date	Price	Type of sale	Sale result	Agency name
12 Sep 16	\$940,000	Private Treaty	Sold	Chambers Fleming Profe
15 Nov 14	\$795,000	Private Treaty	Sold	-

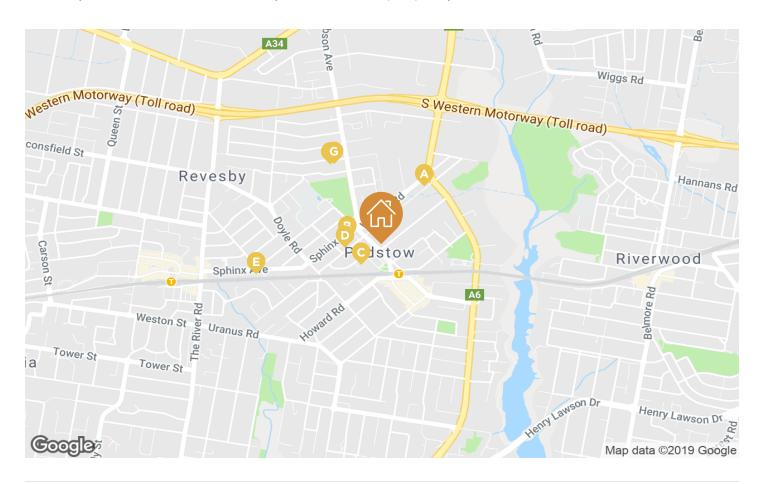
Seeing many properties? Take notes to remember.	Apply for an Approval in Principle**.
	We can help you work out exactly how much you can afford to borrow so you can bid with confidence.
	் anz.com/buyready



RECENTLY SOLD HOUSES IN PADSTOW



Hometrack Australia Pty Ltd has selected a number of recently sold properties to assist you to assess 114a Iberia Street, Padstow. These are chosen based on property features, recency of sale and distance to your selected property.





Sold for: \$750,000









Approx. 260 sqm Land size:

Air conditioning, Balcony, Built in wardrobes Features:

Agency name: Professionals Bankstown Sold on: 10 Apr 19 Sale type: Private Treaty Listed on: 10 Feb 19



Sold for: \$820,000







7 Sphinx Ave, Padstow

Approx. 302 sqm Land size:

Agency name: Chambers Fleming Professionals Sold on: 11 Apr 19 Sale type: Private Treaty Listed on: 17 Mar 19



RECENTLY SOLD HOUSES IN PADSTOW





Sold for: Not Available





Land size: Approx. 298 sqm



Sold for: \$865,000



3 🖺 2 🔝 2 🚌

144 Arab Rd, Padstow

Land size: Approx. 221 sqm

Features: Air conditioning, Alarm system, Built in wardrobes

Agency name: Upside Sold on: 03 Feb 19 Sale type: Private Treaty Listed on: 29 Jul 18



Sold for: \$985,000







85A Sphinx Ave, Revesby

Approx. 307 sqm Land size: Agency name: PRDnationwide

Sold on: 06 Apr 19 Sale type: Private Treaty Listed on: 31 Mar 19



Sold for: Not Available





9 Ronald St, Padstow

Land size: Approx. 314 sqm



Sold for: \$800,000







5A Ronald St, Padstow

Land size: Approx. 311 sqm McGrath Agency name:

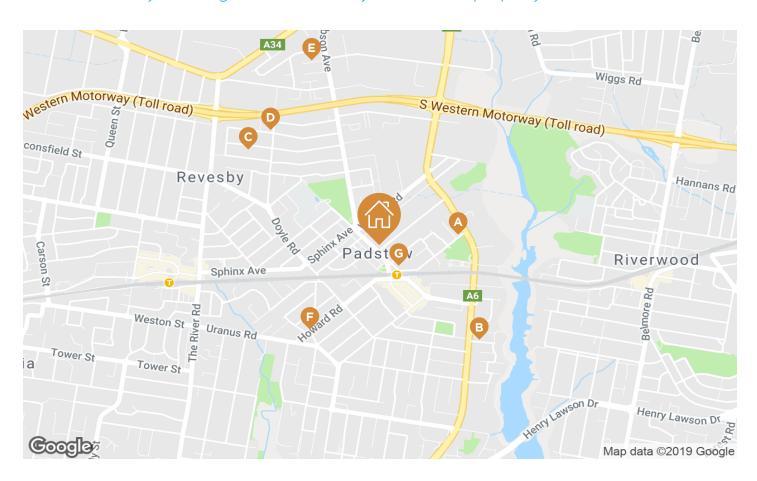
Sale type: Auction Listed on: 13 Jan 19

Sold on: 08 Feb 19

HOUSES FOR SALE IN PADSTOW



Hometrack Australia Pty Ltd has selected a number of properties recently listed for sale to assist you to assess 114a Iberia Street, Padstow. These are chosen based on property features, recency of listing and distance to your selected property.





Advertised price: \$920,000











Approx. 307 sqm Land size:

Features: Air conditioning, Alarm system, Built in wardrobes,

Dishwasher

Sale type: Private Treaty Listed on: 14 Jul 19



Advertised price: Not Available









Land size: Approx. 280 sqm

Air conditioning, Alarm system, Balcony, Built in wardrobes,

Courtyard, Dishwasher

Sale type: Private Treaty Listed on: 18 Sep 16



Features:

HOUSES FOR SALE IN PADSTOW





Advertised price: \$889,000







17A Dove St, Revesby

Features:

Land size: Approx. 279 sqm

Air conditioning, Alarm system, Built in wardrobes,

Dishwasher

Agency name: Chambers Fleming Professionals Sale type: Private Treaty Listed on: 24 Mar 19



Advertised price: \$635,000







39A Mackenzie St, Revesby

Land size: Approx. 338 sqm

Features: Air conditioning, Built in wardrobes Chambers Fleming Professionals Agency name:

Sale type: Private Treaty Listed on: 25 Aug 13



Advertised price: Not Available







8A Stiles Ave, Padstow

Land size:

Features: Air conditioning, Alarm system, Balcony, Built in wardrobes,

Dishwasher

Sale type: Private Treaty

Listed on: 18 Sep 16



Advertised price: \$920,000







94 Howard Rd, Padstow

Land size: Approx. 345 sqm Sale type: Private Treaty Listed on: 30 Jun 19



Advertised price: Not Available







47 Cahors Rd, Padstow

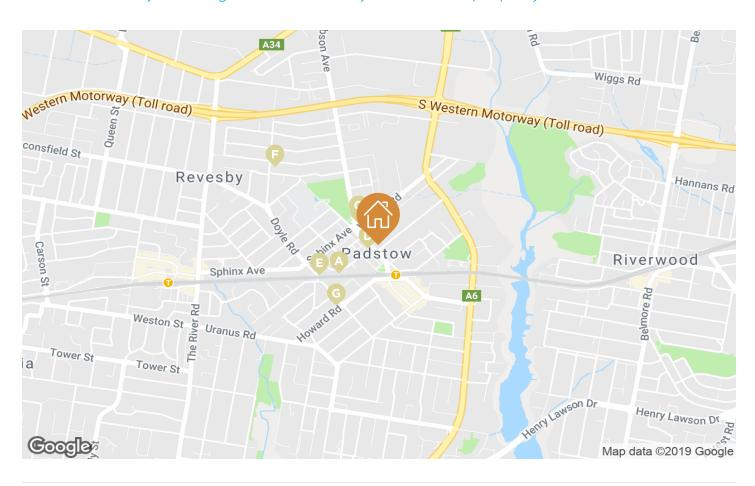
Approx. 538 sqm Land size:

Sale type: Private Treaty Listed on: 16 Dec 18

HOUSES FOR RENT IN PADSTOW



Hometrack Australia Pty Ltd has selected a number of properties recently listed for rent to assist you to assess 114a Iberia Street, Padstow. These are chosen based on property features, recency of listing and distance to your selected property.





Advertised rent: \$600 (per week)









Approx. 266 sqm Land size: Air conditioning Features:

Agency name: Chambers Fleming Professionals Listed on: 25 Aug 13



Advertised rent: \$430 (per week)









Approx. 241 sqm Listed on: 30 Jun 19 Land size: Clarke National REALTY Agency name:



HOUSES FOR RENT IN PADSTOW





Advertised rent: \$300 (per week)







Land size: Approx. 242 sqm

Agency name: LJ Hooker Listed on: 16 Jun 19



Advertised rent: \$320 (per week)





2 🖺 1 🔝 1 🚓

102A Cahors Rd, Padstow

Land size: Approx. 224 sqm Agency name: LJ Hooker

Listed on: 05 May 19



Advertised rent: \$550 (per week)







153B Arab Rd, Padstow

Land size: Approx. 320 sqm PRDnationwide Agency name:

Listed on: 09 Jun 19



Advertised rent: \$640 (per week)







57A Ronald St, Padstow

Land size: Approx. 274 sqm Listed on: 21 Jul 19



Advertised rent: \$550 (per week)







58A Howard Rd, Padstow

Land size: Approx. 317 sqm Agency name: ∐ Hooker

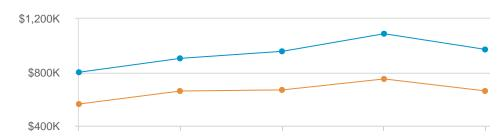
Listed on: 28 Apr 19



PROPERTY PROFILE OF PADSTOW

What is the property price trend in Padstow over the past 5 years?

The following graph and snapshot show the median price trends for houses and units in Padstow. The data is indicative only and is based on historical sales data.



Houses

Units	
-------	--

		2014	2015	2016	2017	2018
House	Median	\$800K	\$904K	\$957K	\$1,088K	\$970K
	Change	17.35%	13.00%	5.81%	13.75%	-10.85%
Unit	Median	\$563K	\$660K	\$668K	\$750K	\$660K
	Change	13.92%	17.33%	1.21%	12.27%	-12.00%

Based on calendar years

Suburb snap shot for 12 months ending July 2019

Number of existing dwellings: 5,688 Number of dwellings sold: 108 亇 Portion of dwellings sold⁵ (% of turnover): 1.90% Median house price⁶: \$890,000 Number of houses sold at auction: 27

Auction clearance rate⁷ (houses): ① 60.00% Median days on market8: NA Median discounting (houses): -0.01% 1 Highest sold price (houses): \$1,580,000 Lowest sold price (houses): \$219,000

Arrows signify change compared to previous 12 month period

5 YEAR TREND¹⁰

Median prices: 2013-2018

Houses

State: 6.44% National: 4.33% Units

State: 5.26% National: 2.07%

RENTAL YIELD¹¹

12 months to Dec 2018 vs previous 12 months

Houses

State: 3% National: 3% Units

State: 4%

National: 4%

MEDIAN PRICE⁶

12 months to Dec 2018 vs previous 12 months

Houses

State: -4.78% National: -3.41% Units

State: -4.62% National: -4.17%

AUCTION CLEARANCE RATE⁷

12 months to Dec 2018 vs previous 12 months

Houses

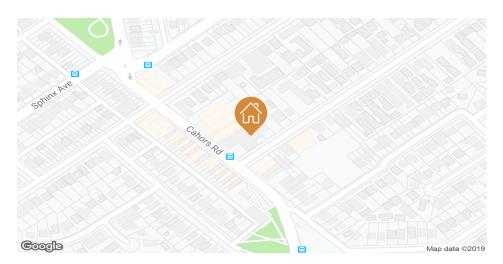
State: 56.04% National: 54.91% Units

State: 56.97% National: 55.47%

Data Source: Hometrack Australia Pty Ltd NA – Data not available; SNR – Statistically not reliable



INTERESTING SUBURB INSIGHTS



ABOUT PADSTOW

Population: 12,716

Distance to CBD: 18.5km

Local council: Canterbury-Bankstown (A)

Transport

Revesby

□ Shopping

 Lucky Supermarket Revesby

ॐ Sports & Recreation

Penshurst RSL Youth Swim

Facilities

Club

Emergency Services

- Bankstown Ambulance Station
- Fire and Rescue NSW Revesby Fire Station

Other Services

- Australia Post
- Padstow Library and Knowledge Centre

Medical Facilities

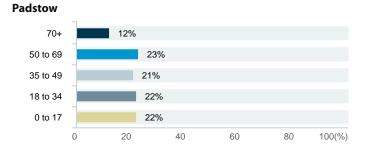
- · Operation Espresso
- Bankstown Hospital Medical Centre

Schools & Universities

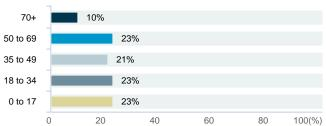
- Riverwood Public School
- Revesby South Public School

powered by Google

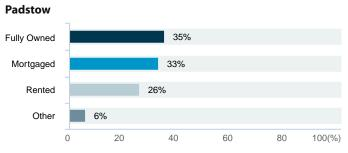
AGE DISTRIBUTION



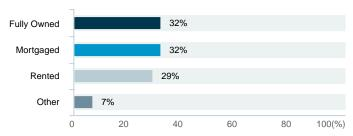
NSW



DO RESIDENTS MAINLY OWN OR RENT?



NSW



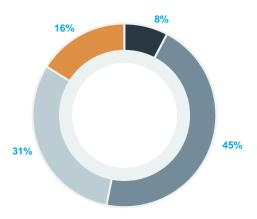
Source: The above information is indicative only and is compiled from the Australian Bureau of Statistics and research by Hometrack Australia Pty Ltd. Copyright in ABS Data resides with Commonwealth of Australia. Used with permission. (www.abs.gov.au)



SALES RESULTS IN PADSTOW

HOUSES FOR SALE - BY BEDROOM COUNT

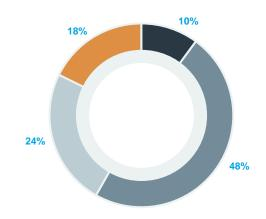
Percentage of houses advertised for sale by bedroom count Auction and Private treaty - 12 months to July 2019



- 2 Bedroom House (8%)
- 3 Bedroom House (45%)
- 4 Bedroom House (31%)
- 5+ Bedroom House (16%)

HOUSES SOLD - BY BEDROOM COUNT

Percentage of houses sold by bedroom count Auction and Private treaty - 12 months to July 2019

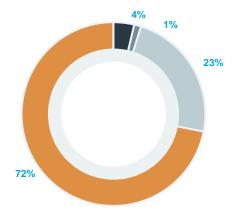


- 2 Bedroom House (10%)
- 3 Bedroom House (48%)
- 4 Bedroom House (24%)
- 5+ Bedroom House (18%)

Records without bedroom count are not included above. Figures are rounded to the nearest percentage. Source: Hometrack Australia Pty Ltd.

HOUSES SOLD - BY PRICE RANGE

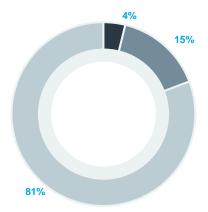
Percentage of houses sold by price range Auction and Private treaty - 12 months to July 2019



- (a) \$200000 to \$400000 (4%)
- \$400000 to \$600000 (1%)
- \$600000 to \$800000 (23%)
- > \$800000 (72%)

UNITS SOLD - BY PRICE RANGE

Percentage of units sold by price range Auction and Private treaty - 12 months to July 2019



- (a) \$200000 to \$400000 (4%)
- \$400000 to \$600000 (15%)
- \$600000 to \$800000 (81%)

Records without price are not included above. Figures are rounded to the nearest percentage. Source: Hometrack Australia Pty Ltd.



SALES RESULTS AS REPORTED BY HOMETRACK AUSTRALIA FOR PADSTOW

What is this data based on?

This data is provided by Hometrack Australia Pty Ltd, sourced on or before the date on the report, for the period specified. A maximum of ten entries per table are displayed and are arranged in alphabetical order by agency name if results are the same. Figures are rounded to nearest whole number. Information on this page is general only and is not a substitute for professional advice in relation to real estate agents.

MEDIAN DAYS ON MARKET FOR PRIVATE TREATY SALES¹²

Agencies by ascending median days on market 12 months to July 2018

Agency name	Number listed (private treaty only)	Median days on the market
First National Real Estate Daystar	3	23
Chambers Fleming Professionals	30	52
Alliance Real Estate	3	92
LJ Hooker	11	102

Agencies must have at least three recorded listed sales in the time period. Source: Hometrack Australia Pty Ltd.

NUMBER OF AUCTION LISTINGS

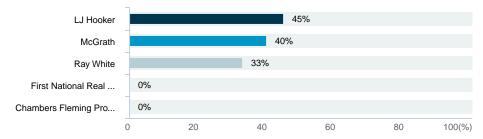
Agencies by descending number of listings 12 months to July 2018

Agency name	Number of auction listings	Number of auction sales
LJ Hooker	11	5
McGrath	5	2
Chambers Fleming Professionals	4	0
First National Real Estate Daystar	3	0
Ray White	3	1

Agencies must have at least three recorded auctions in the time period. Source: Hometrack Australia Pty Ltd.

AUCTION CLEARANCE RATE⁷

Agencies by descending order of auction clearance rates 12 months to July 2019



Agencies must have at least three recorded listed sales in the time period. Source: Hometrack Australia Pty Ltd.

Suburb clearance rate

58%

IMPORTANT INFORMATION

*The ANZ Property Profile Report is not a valuation and the property has not been inspected for the purposes of this report.

REALas price predictions and Hometrack Australia's price ranges and price midpoints in ANZ Property Profile Reports are indicative only and are not valuations. They are based on a range of data sources which are subject to their availability at the time of publication, including public sales history (which may not include all property sales results). Price predictions are available for listed properties only (exceptions apply).

Hometrack Australia Pty Ltd makes no warranty as to the accuracy or reliability of information contained in this ANZ Property Profile Report and Hometrack Australia Pty Ltd and its related entities, directors, officers and agents disclaim all liability and responsibility for any direct or indirect loss or damage which may be suffered by the recipient through relying on anything contained in or omitted from this ANZ Property Profile Report.

All applications for credit are subject to ANZ's credit approval criteria. Terms and conditions, fees and charges, and eligibility criteria apply.

**Approval in Principle is available to eligible customers who apply for an ANZ home loan, complete an application form and satisfy other eligibility criteria. An Approval in Principle is an approval for a loan subject to conditions being met, including that loan security is satisfactory to ANZ.

ANZ Mobile Lending representatives operate as ANZ Mortgage Solutions, independently operated franchises of ANZ.

ANZ Buy Ready is a trade mark of ANZ.

'REALas' and 'REALas.com' are trademarks of Looking Together Pty Ltd (REALas). REALas is a wholly-owned subsidiary of ANZ. ANZ is an authorised deposit-taking institution (Bank) under the Banking Act 1959 (Cth). Although REALas is owned by ANZ, REALas is not a Bank. The obligations of REALas do not represent a deposit or liability of ANZ or its related group companies, and none of them stands behind or guarantees REALas or its obligations.

Australia and New Zealand Banking Group Limited (ANZ) ABN 11 005 357 522. Australian Credit Licence Number 234527. ANZ's colour blue is a trade mark of ANZ.

Property sales information provided by Property NSW from globe.six.nsw.gov.au under a Creative Commons Attribution 4.0 licence.

CadastralLite © PSMA Australia Pty Ltd. Copyright and disclaimer: www.psma.com.au/psma-data-copyright-and-disclaimer



GLOSSARY

¹ Price Prediction

A REALas price prediction is a guide only and is intended as an estimate of what a property might sell for when advertised for sale.

² Valuation

A valuation is conducted independently and is one of the matters which ANZ will consider in assessing an application for a home loan.

Generally speaking, a valuer may take into consideration fair market value, risks associated with the property and comparative sales. A valuation is different to a REALas price prediction, Hometrack Australia Pty Ltd price range or the price a buyer has decided to pay for a property.

³ Days on market for the property

The number of days it has taken from the initial date of advertisement to the date of report generation.

⁴ Median days on market for similar properties

The median number of days it has taken to sell properties (houses & units). Measured from the initial date of advertisement to the exchange date of sale.

⁵ Portion of dwellings sold

Total no. of dwellings sold divided by the total no. of dwellings (for the suburb).

⁶ Median price

Median is the middle price when all prices are sorted from lowest to highest. A median price is based on a minimum of 10 sales.

⁷ Auction clearance rate

The percentage of properties put to auction that sold 'under the hammer' or prior to auction.

⁸ Median days on market

The median number of days it has taken to sell properties (houses & units). Measured from the initial date of advertisement to the exchange date of sale.

⁹ Median Discounting

A percentage of the amount that a property has been discounted or negotiated down from its initial advertised asking price to the contract price.

¹⁰ 5 year trend

Trimmed average of the annual percentage change of median prices for the past 5 years.

11 Rental yield

A percentage of the annualised rental median divided by the annualised median sold for the suburb.

¹² Median days on market, private treaty only

The median number of days it has taken to sell properties (houses & units) via private treaty only. Measured from the initial date of advertisement to the exchange date of sale.



CONTACT

- Get more information anz.com/buyready
- Visit your ANZ branch
 anz.com/branch
- Have an ANZ Mobile Lender come to you anz.com/mobilelending
- Contact an ANZ Home Loan Specialist
 1800 809 218
- Contact your ANZ-accredited broker
- Order another free ANZ Property Profile Report anz.com/propertyreport

